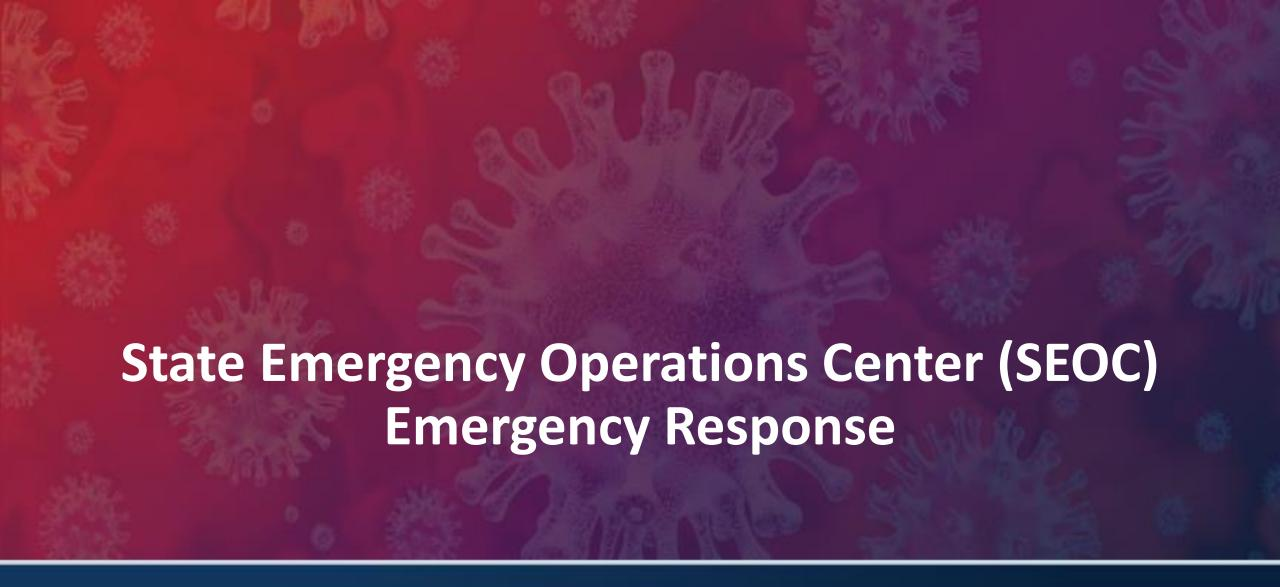
STAY SAFE

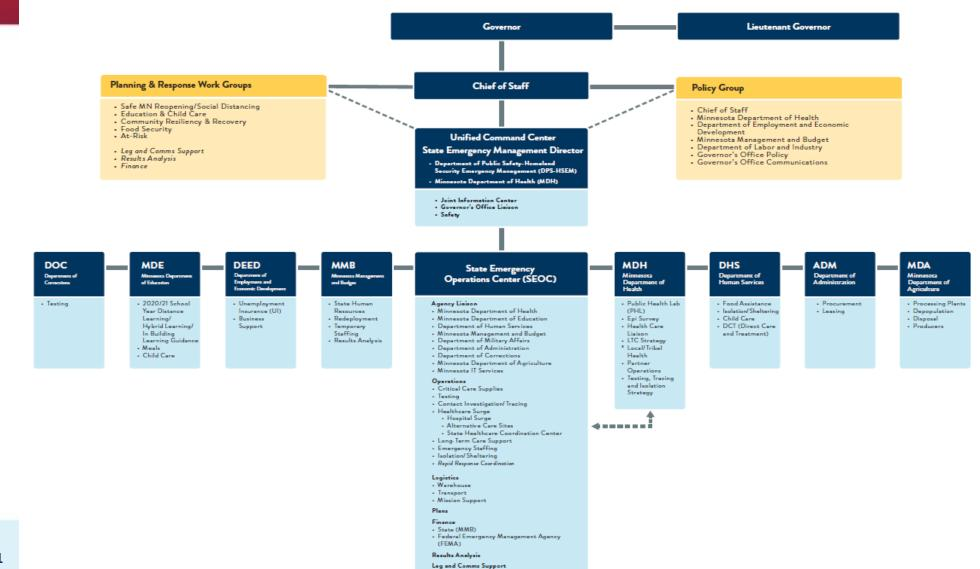
Presentation to the House Subcommittee on Legislative Process Reform

1/15/21



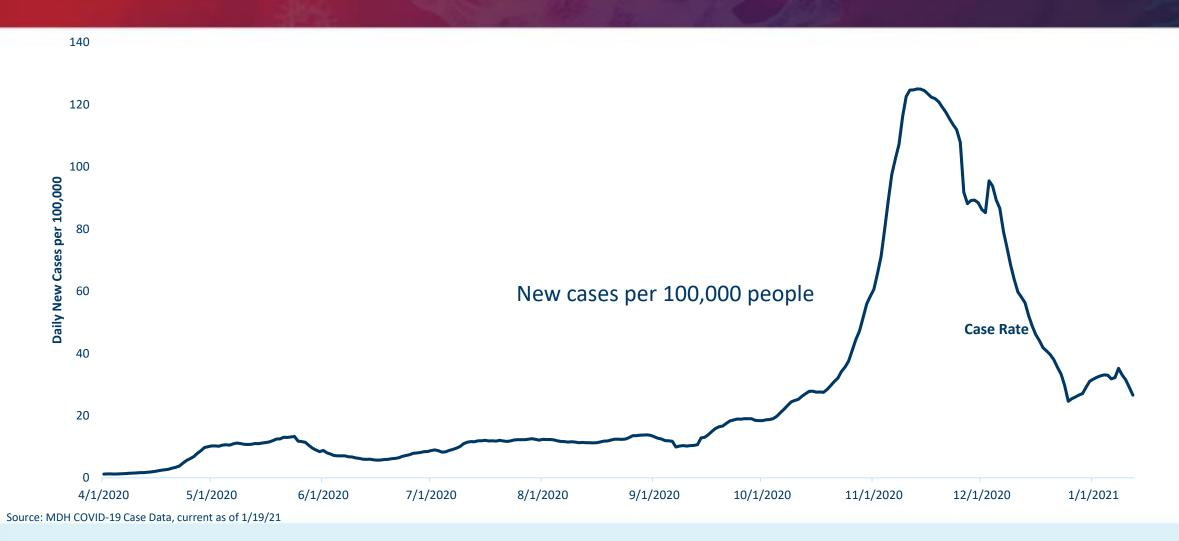
COVID-19 Response Organizational Chart

STAY SAFE

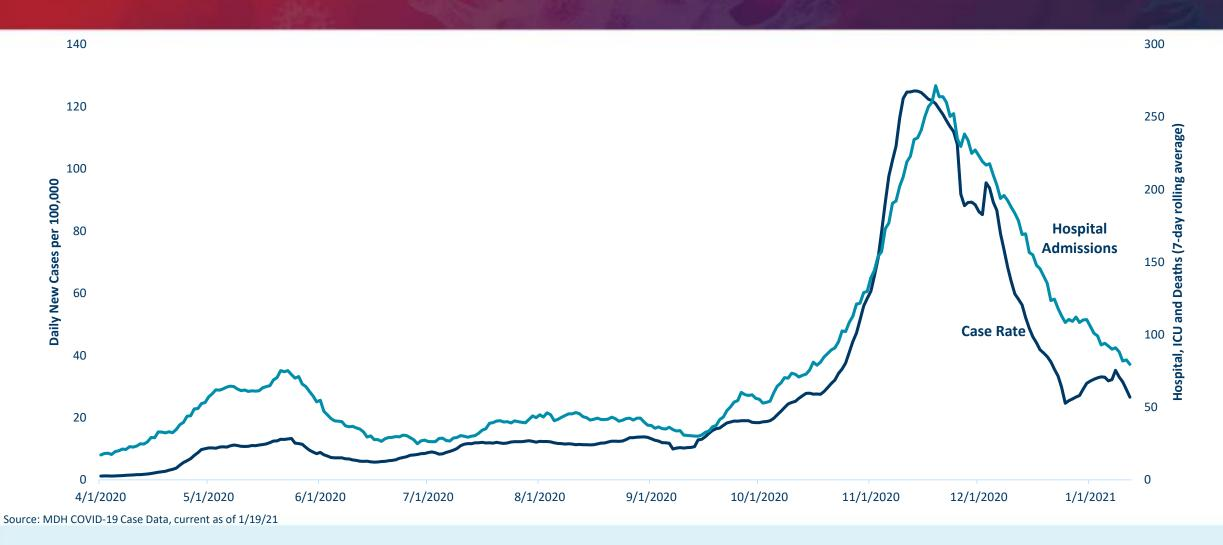




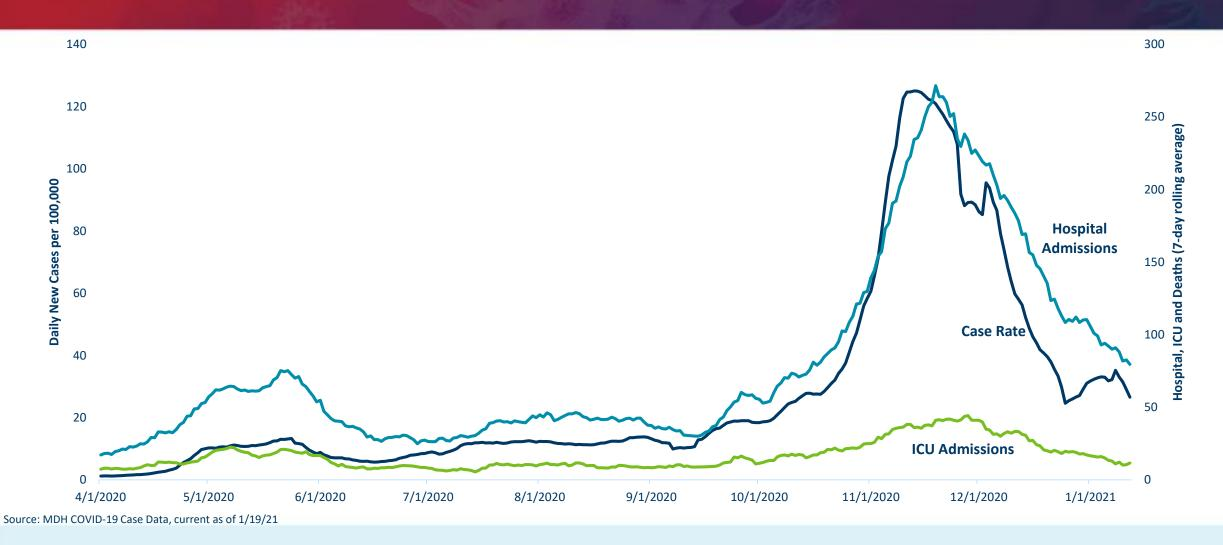




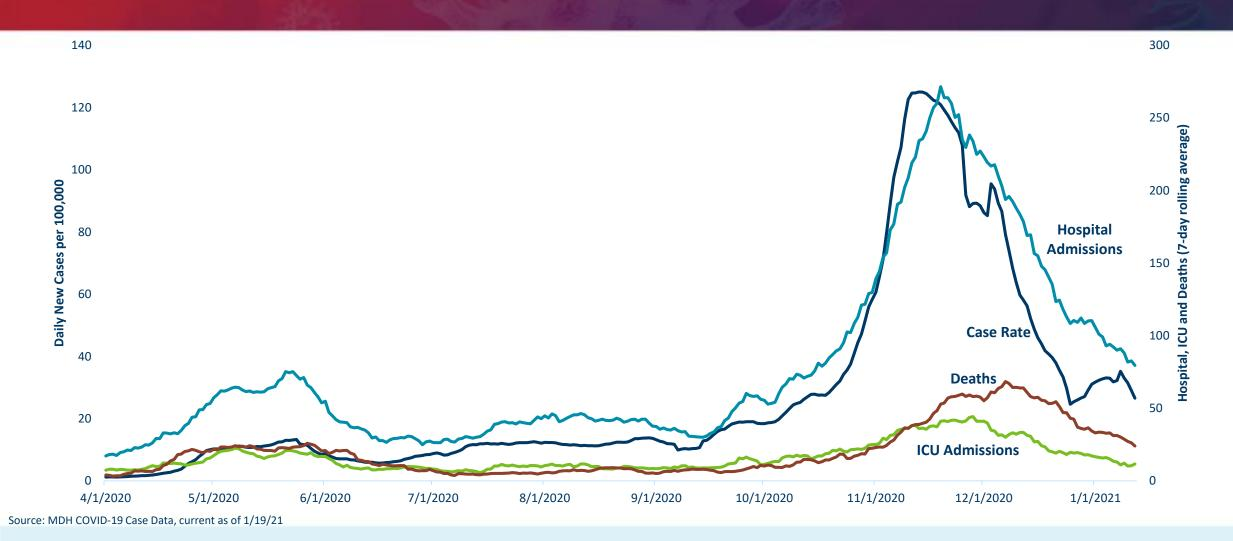








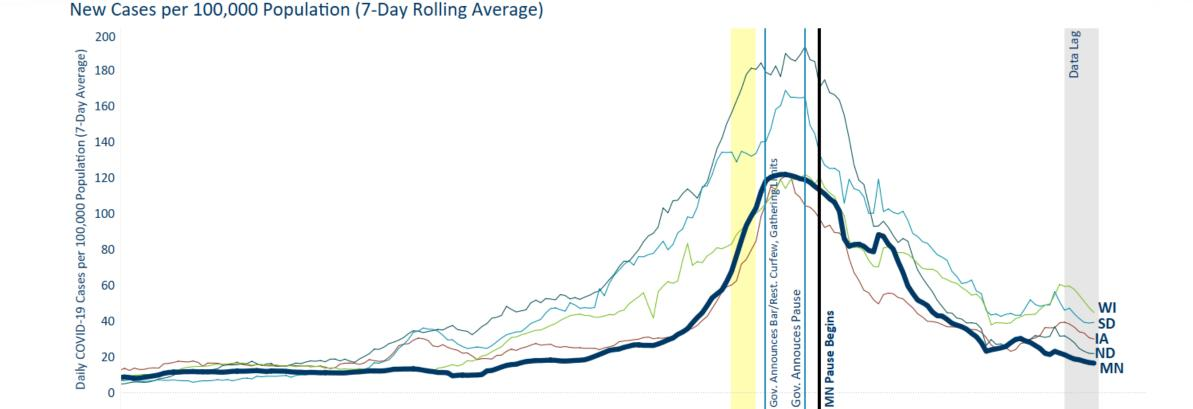




Minnesota Compared to our Neighbors: Cases



Jan 03



Source: covidtracking.com (report date) and MN daily case data (specimen date). Data is at the patient level. Cases may include non-residents of the state and some states include antigen-positive cases in their estimates (e.g., MN, SD, and WI). State resident population is based on 2018 5-year ACS estimates.

Oct 11

Sep 27

Nov 08

Oct

Yellow highlight denotes period of time (11/3-11/8/2020) with 70+ degree weather in most of the State.

Aug 02

Jul 05

Jul 19

Minnesota Compared to our Neighbors: Deaths



New Deaths per 100,000 Population (7-Day Rolling Average)

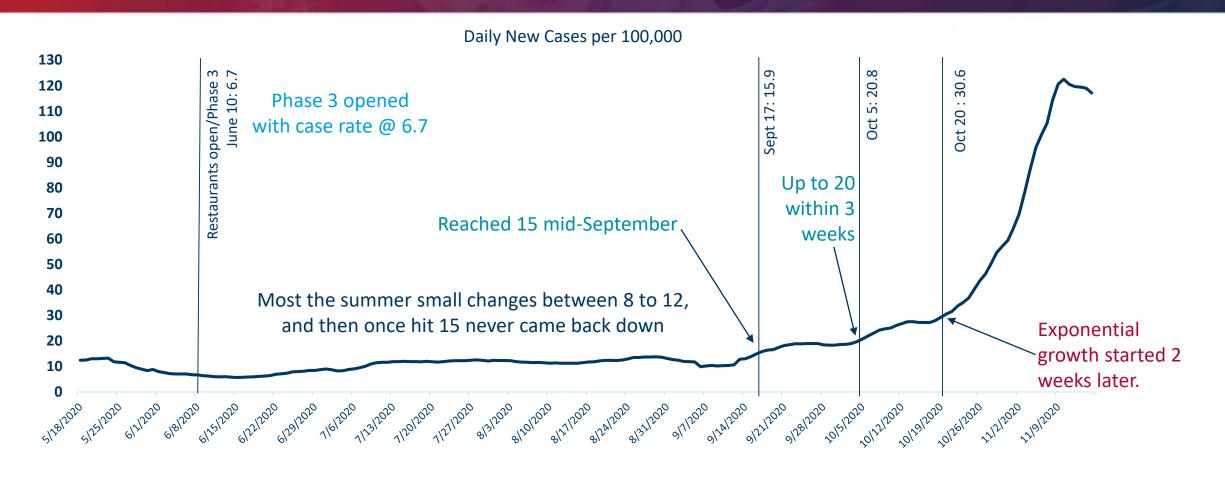


Sources:MDH Health Economics Program analysis of covidtracking.com and MDH daily case data. Deaths include both confirmed and probabl deaths; however, some states do not distinguish between confirmed and probable deaths, or only started to distinguish this data after a duration of time. For MN, deaths are by report date rather than date of death in order to make comparisons as comparable as possible across states. Furthermore, cases, deaths and tests may include non-residents for certain states. State resident population is based on 2018 5-year ACS estimates.

Red stars indicate the point at which states reported the number of cumulative deaths equal to one out of every 1000 people.

Transition to Exponential Growth Happens with Little Warning



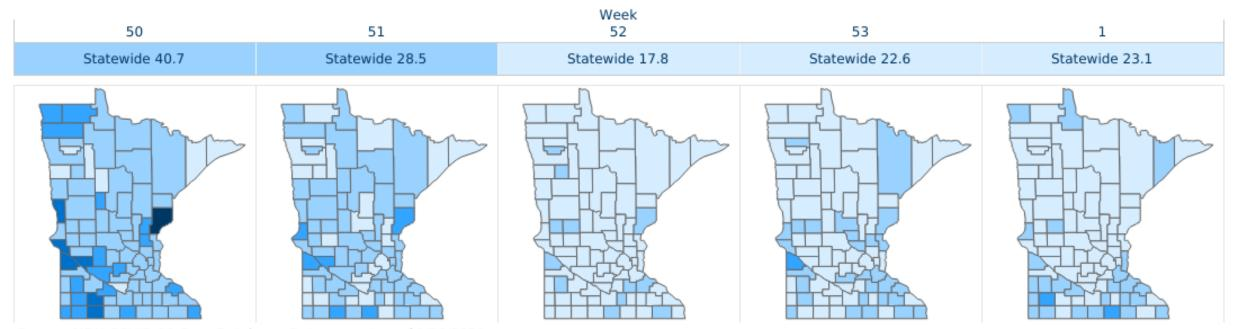


Cases Spread Across Minnesota



Number of Confirmed and Probable Cases per 10,000 People by Week in Minnesota Counties

Week 50 beginning 12/6/2020 through Week 1 ending 1/9/2021 (Date of Specimen)



Source: MDH COVID-19 Case Database. Data current as of 1/20/2021.

Data beginning 12/6/2020 through 1/9/2021. Week is MMWR week, which is the week of the epidemiologic year for which the National Notifiable Diseases Surveillance System (NNDSS) disease report is assigned for the purposes of MMWR disease incidence reporting and publishing. Positive cases include both confirmed cases (PCR positive) and probable cases (Antigen positive).

COVID 19: A Serious Disease



"Corona Virus Hijacks the Body from Head to Toe, Perplexing Doctors" *The Wall Street Journal*, 5/7/2020





- COVID-19 "Long-haulers"
- ACE-2 receptors on many tissues
- Loss of taste and/or smell
- Encephalitis
- Cardiac disease and heart attacks
- Kidney disease
- COVID Toes
- Large vessel strokes in people ages 30-40 years old, particularly males
- Kawasaki-like disease in children, a multi-system inflammatory disease with vasculitis

Consequences Rise with Case Rates

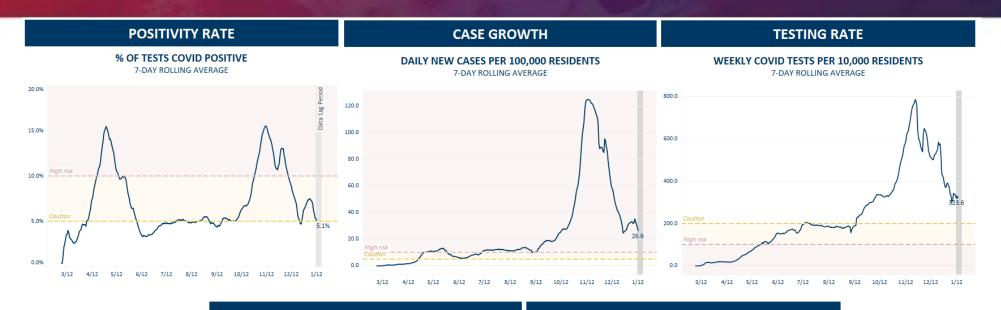


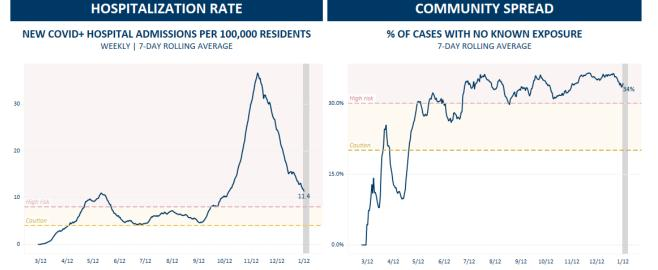
Current	Daily Case rate per 100,000	Average Daily Cases	Weekly Cases	Weekly New Admissions (4.9% of cases)	Weekly New ICU Stays (15.7% of admissions)	Weekly Health Care Workers - Acute Care	Weekly Health Care Workers - Congregate Care	Weekly Deaths (1.5% of cases)
	10	550	3,850	190	30	200	140	60
	15	800	5,600	280	40	290	210	80
	20	1,100	7,700	380	60	400	290	110
	30	1,700	11,900	590	90	630	450	170
	40	2,200	15,400	760	120	810	580	220
	50	2,800	19,600	970	150	1,030	730	290
	60	3,300	23,100	1,140	180	1,210	860	340
	75	4,100	28,700	1,420	220	1,510	1,070	420
	100	5,500	38,500	1,900	300	2,020	1,440	560
	150	8,300	58,100	2,870	450	3,050	2,170	850

Updated 1/19; Admissions and deaths based on specimen dates 11/15 to 12/15; health care workers based on MMWR week 51.

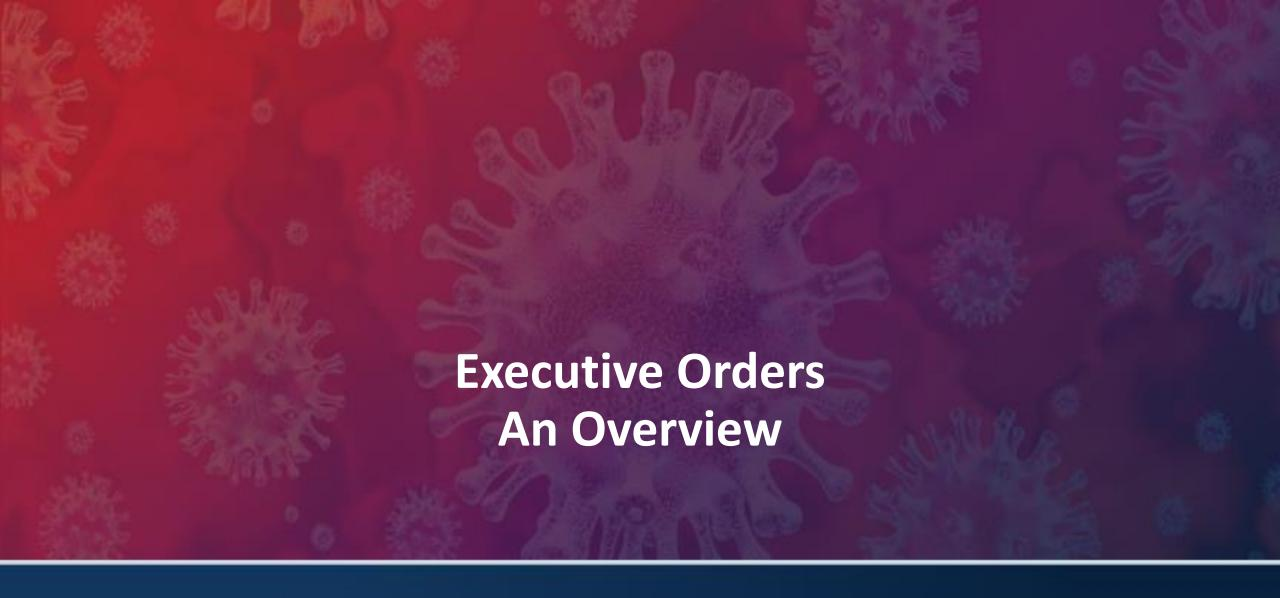
MN Public Health Risk Measures





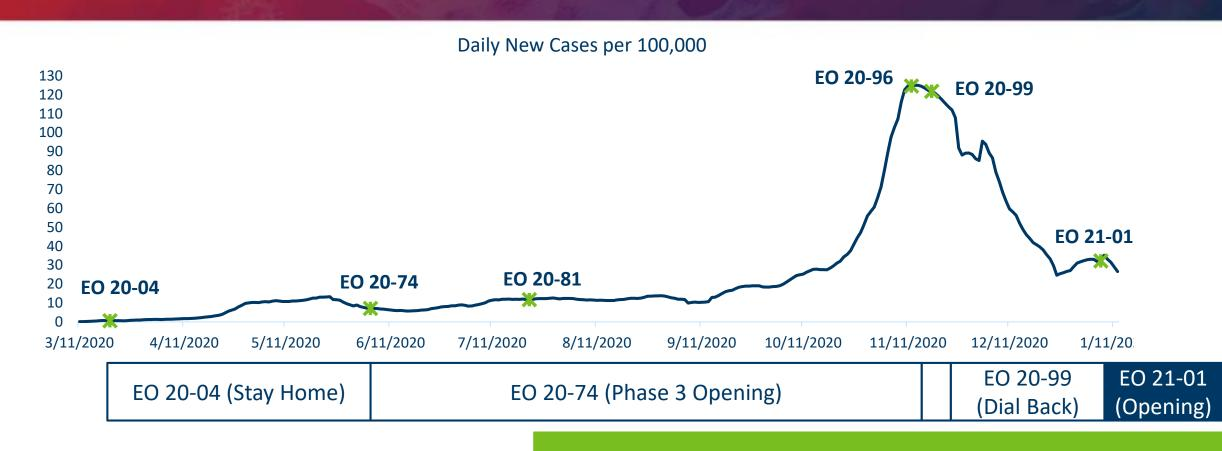


Source: https://mn.gov/covid19/data/response-prep/public-health-risk-measures.jsp



Policy Implementation and Cases





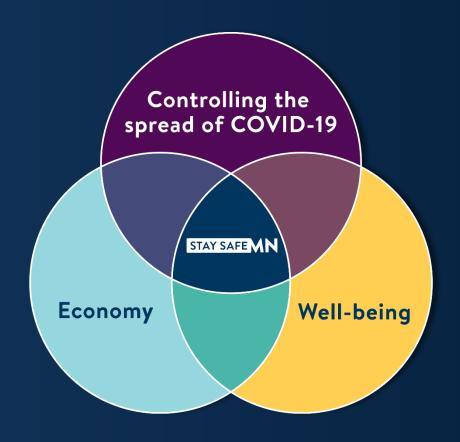
EO 20-81 (Face Covering Requirement)

Source: MDH COVID-19 Case data, current as of 1/19/21.



The Stay Safe MN Approach

- Listen to the best advice of the public health experts serving our state.
- Balance the spread of COVID-19, the economy, and the personal well-being of all Minnesotans.
- Protect our hospital capacity.
- Cautiously loosen restrictions —
 to support communities, families, and
 small businesses.





Stay Safe Guiding Principles



Protect public and worker health - limit morbidity and mortality due to COVID-19

Protect hospital capacity

Give every business in Minnesota an opportunity to build our economy in a way that is safe, and builds consumer confidence

Integrate equity into the reopen design and the COVID-19 response - recognize that the negative health impacts have fallen disproportionally on communities of color

Risk Predictors



Goal – to prevent illness and mitigate the spread

How close are people to each other?

How long are people together?

How predictable is the movement of people?

Are people masked?

How many households are mixing?

Are you indoors or outdoors?

Outreach and Engagement



Regular Walz Administration Statewide Outreach Calls

- Restaurants, Bars, and Breweries
- Large Venues, Hotels,
- Small and Medium Entertainment
- Gyms and Fitness Organizations
- Cultural Organizations, museums
- Agricultural Groups
- Sports Organizations
- Chambers of Commerce, business leaders
- Religious Organizations, Faith Leaders
- Event Planners, Hospitality Groups



COVID-19 Preparedness Plans



- ✓ Health screenings
- ✓ Social distancing
- ✓ Worker hygiene and source controls
- ✓ Cleaning, disinfecting, and ventilation protocols
- ✓ Administrative and occupancy controls
- ✓ Communication and training for clients and customers



Stay Safe Guidance

STAY SAFE









Restaurant and Bar Businesses

Personal Care and Salon Businesses

Outdoor Recreation Entities







Gyms, Studios, and Fitness Centers



Places of Worship Entities

Technical Assistance and Support



- Initial Call to Describe Each EOs to sector stakeholders
- Statewide Webinars
- Presentations to Membership Organizations
- Individual Consultation
- Discussions on Future Designs





State by State: Indoor Social Gathering





Regulated

Not Regulated

State by State: Indoor Restaurant and Bar Service STAY SAFEMN



Regulated

Not Regulated

State by State: Gyms and Fitness





Regulated

Not Regulated

State by State: Indoor Venues





Regulated

Not Regulated



Face Covering Requirement: Key Mitigation Strategy



Executive Order 20-81 – Effective July 25, 2020

- People in Minnesota are required to wear a face covering in all indoor businesses and public indoor spaces, unless alone
- Workers are required to wear a face covering when working outdoors in situations where social distancing cannot be maintained

1/13/21 32

State by State: Mask Mandate






Regulated

Not Regulated

CDC Recommendations: Face Covering to Prevent Transmission of COVID-19



Masks are primarily intended to reduce the emission of virus-laden droplets - especially relevant for asymptomatic, infected wearers who feel well and may be unaware of their infectiousness"

*Estimated to account for more than 50% of transmissions

Masks also help reduce inhalation of these droplets by the wearer - "filtration for personal protection"

Community benefit of masking for SARS-CoV-2 control is due to the combination of these effects; the benefit increases with increasing numbers of people using masks consistently and correctly.

CDC Brief on Face Coverings



Over 25 new studies done in 2020 conclude the effectiveness of masking. COVID-19: Considerations for Wearing Masks | CDC

- Experimental and epidemiological data support community masking to reduce spread
- Encourages adoption of universal masking policies in combination with interventions like social distancing, hand hygiene, and adequate ventilation

1/13/21

Minnesotans Wear Face Coverings



June 1, 2020

January 15, 2021

47%

77%





