Overview and Legislative Request Higher Education Policy & Finance Committee

President Joan T.A. Gabel January 26, 2021



Crookston Duluth Morris Rochester Twin Cities







Joan T.A. Gabel President University of Minnesota System



Dr. Mary Holz-Clause Chancellor Crookston Campus



Dr. Lendley Black Chancellor Duluth Campus



Dr. Michelle Behr Chancellor Morris Campus



Dr. Lori Carrell Chancellor Rochester Campus





Student Enrollment



The U of M System enrolled the **largest class** of MN freshmen and the **highest percentage** of students of color in a half century.



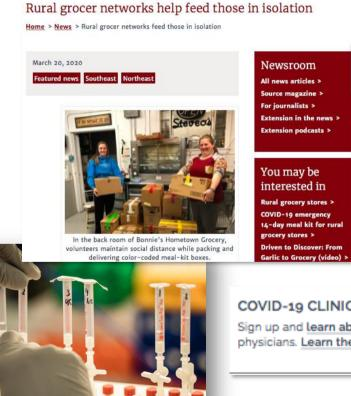
Third highest graduation rate among Big Ten universities.

Discovery, Innovation, and Impact

	NSF / HERD 2019*		CMUP 2019**	ARWU (Shanghai) 2020		
	Public	Expenditures	Public	World	US	US Public
Michigan	1	\$1,675,805	9 of 9	22	17	6
Wisconsin	6	\$1,297,331	9 of 9	32	23	8
North Carolina	7	\$1,153,773	9 of 9	30	21-22	7
Pittsburgh	9	\$1,080,951	6 of 9	96	41	21
MINNESOTA - TWIN CITIES	10	\$1,013,112	9 of 9	40	24	9
Univ Texas M.D. Anderson Cancer Ctr.	11	\$969,496	2 of 8	67	34	17

National Science Foundation's HERD Survey • CMUP: Center for Measuring University Performance • ARWU: Academic Ranking of World Universities Dollar amounts shown in thousands

Advancements in Response to COVID-19



COVID-19 . HEALTH SCIENCES . RESEARCH

EDA authorizes first-of-its-kind lowcost ventilator developed by University of Minnesota

April 15, 2020



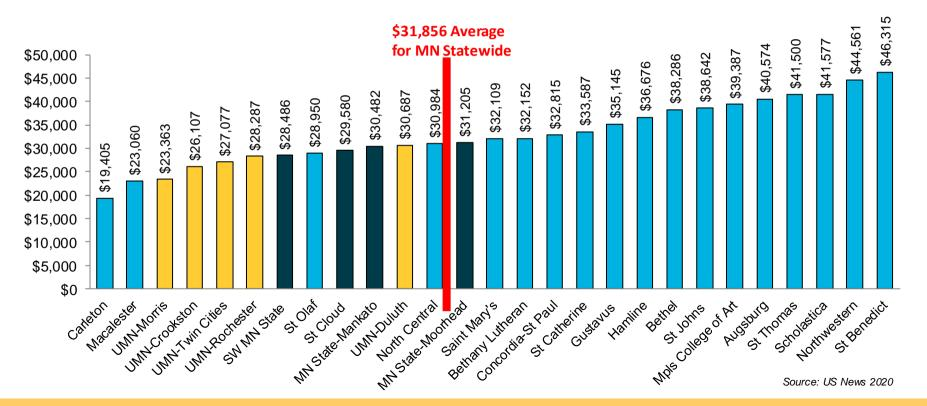
U of M researchers developed and designed the Coventor as an alternative for clinical settings with a significant surge in patients or with few to no ventilators. Media note: Please find multimedia assets here

COVID-19 CLINICAL TRIALS

Sign up and learn about trials of drugs for COVID-19 treatments by University of Minnesota physicians. Learn the facts about testing for the virus that causes COVID-19.

Average Student Loan Debt for 2019 Bachelor's Degree Recipients at Minnesota Colleges/Universities

(only includes new freshmen entrants)

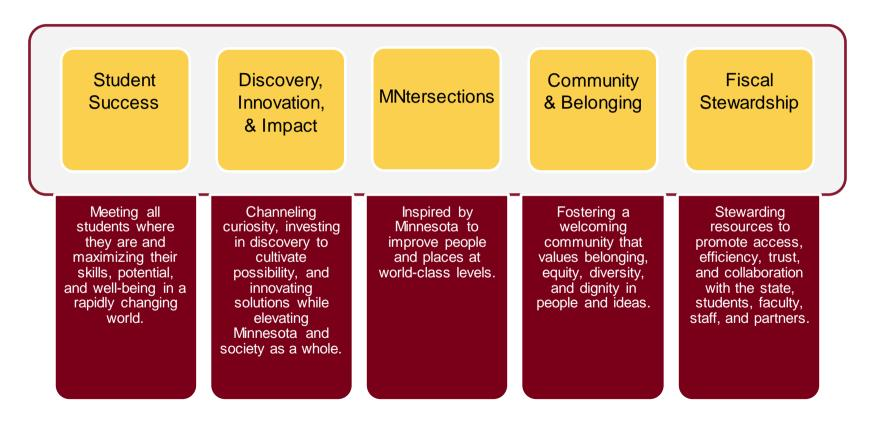




VISION

Inspired by the State of Minnesota, MPACT 2025 reflects our commitment to world-class research, teaching, and service, undertaken in the spirit of the University's land-grant mission to equitably create access and innovation at home and with global impact.

Our Commitments









VISION

Inspired by the State of Minnesota, MPACT 2025 reflects our commitment to world-class research, teaching, and service, undertaken in the spirit of the University's land-grant mission to equitably create access and innovation at home and with global impact.

Pandemic-caused Shortfall



- FY 20: Approximately \$65 million
- FY 21: Approximately \$150-175 million



- Spent central reserves and balances
- Implemented hiring freeze
- Pay reductions and furloughs
- Froze merit pay increases
- Internal budget cuts and reallocations

FY 2022-23 State Budget Request

			Incremental over prior year				Total	
			FY22		FY23		Biennial Math (yr 1 x 2) + yr 2	
FY22-23 Request-Incremental Over Base		\$	15,500,000		\$ 15,500,000		\$ 46,500,000	
General Fund	Growth %	Annual		2.3%		2.3%		
		Biennial over base						3.5%

			of 🚽			
Current Biennium Recurring GF Appropriation Base						
	FY21					
0&M	\$602,818,000					
St. Specials	\$ 68,438,000					
	\$671,256,000	x 2 =	\$1,342,512,000			

2021 State Capital Request

	Total	State	University
HEAPR (Systemwide)	\$200,000,000	\$200,000,000	-
Chemistry Undergrad Teaching Lab (Twin Cities)*	\$93,600,000	\$62,400,000	\$31,200,000
Science Building Renewal - design (Duluth)	\$2,460,000	\$1,640,000	\$820,000
	\$296,060,000	\$264,040,000	\$32,020,000

*Note: The State provided funds for design of the Chemistry Undergrad Teaching Lab in 2020. This request represents the balance of this project.



UNIVERSITY OF MINNESOTA Driven to Discover®

Crookston Duluth Morris Rochester Twin Cities

The University of Minnesota is an equal opportunity educator and employer.