HENNEPIN COUNTY

MINNESOTA



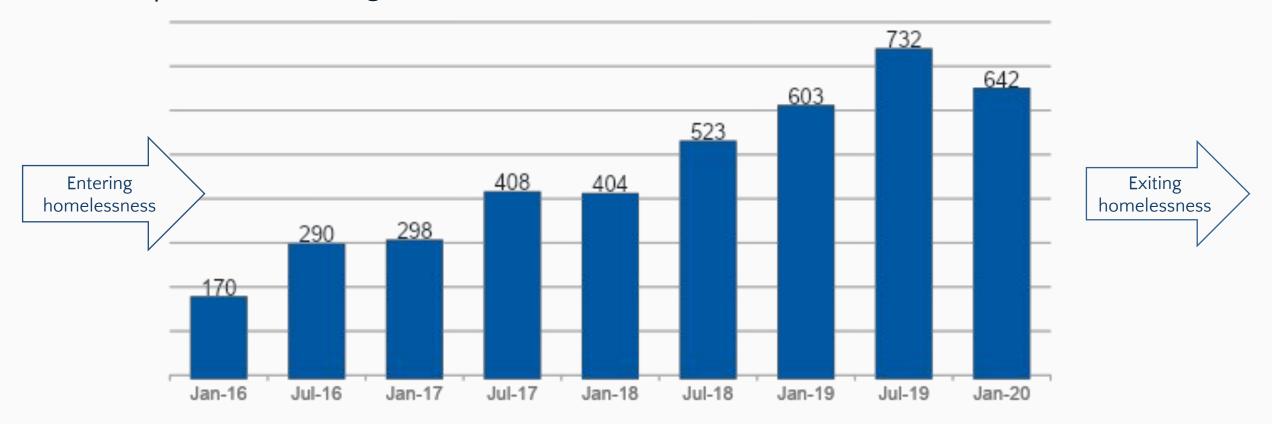
Hennepin County Homeless Response

David Hewitt, Director, Housing Stability



Scope of unsheltered homelessness

Pre-pandemic changes to unsheltered count







Housing

\$26 million in county funding to acquire hotel properties and repurpose as deeply affordable housing

\$46 million in county pandemic funding toward equitable housing recovery

\$45.35 million in county pandemic funding toward an equitable homeless recovery.



Investing pandemic recovery funds to help people exit homelessness



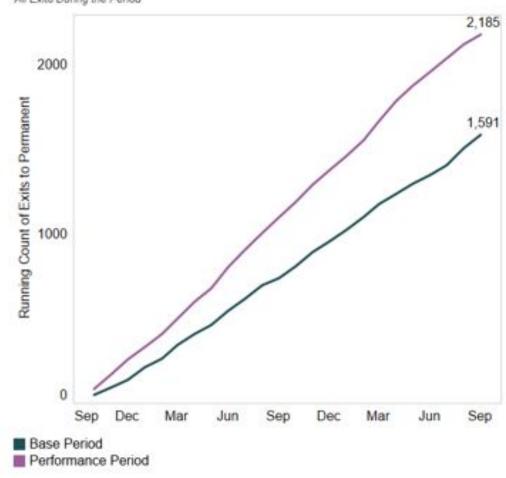


Housing outcomes

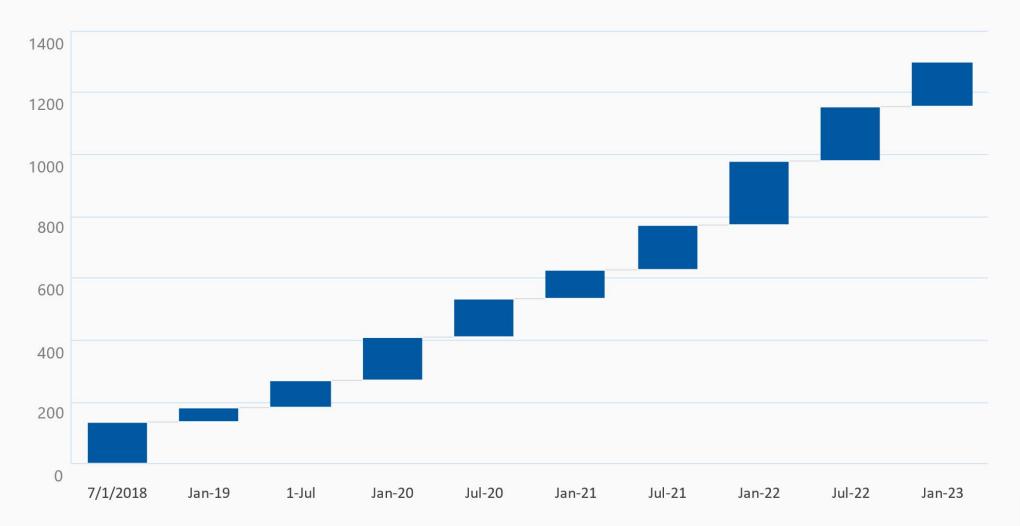


Running Total of Permanent Housing Destinations
Household Type:Adult(s) Only, Project Type(s): Outreach, Shelter, Transitional & Rapid

All Exits During the Period

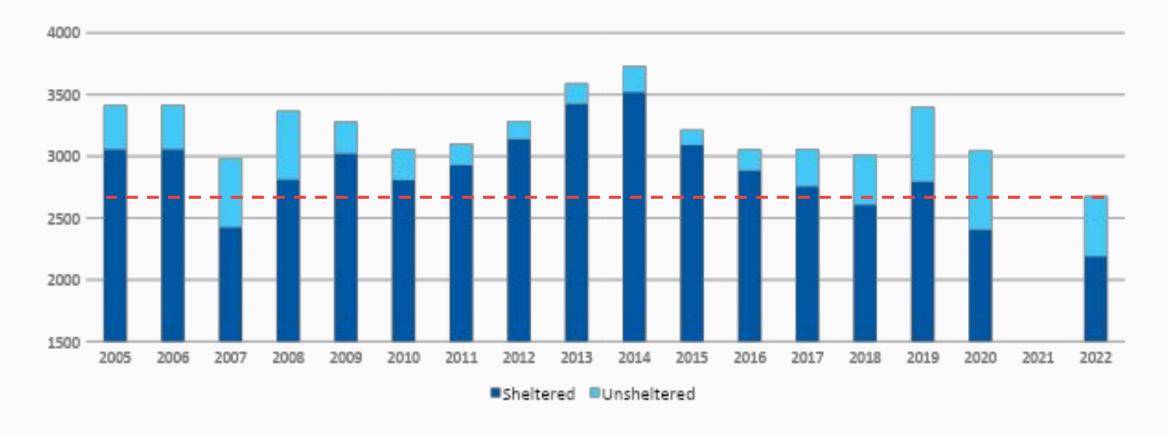


1,305 chronically homeless people housed since July 2017 Average length of time homeless = 48 months





Point in Time Count historic trend





2022 Point-In-Time comparisons

Continuum of Care	%unsh	%hless	Population	Unsheltered	Change from 2020	PIT total	Change from 2020
Alameda County / Oakland	0.42%	0.58%	1,682,353	7,135	13%	9,747	20%
Multnomah County / Portland	0.37%	0.64%	815,418	3,057	50%	5,228	25%
King County / Seattle	0.34%	0.59%	2,269,675	7,685	38%	13,368	14%
Travis County / Austin	0.17%	0.24%	1,290,188	2,238	42%	3,157	26%
Hennepin County / Minneapolis	0.04%	0.21%	1,281,565	487	-24%	2,678	-12%
Boston	0.02%	0.66%	675 <i>,</i> 647	119	-12%	4,439	-28%
Milwaukee County	0.00%	0.09%	939,489	18	-79%	832	-14%



Homelessness recovery needs: \$62.5m

Operations	2023	2024	2025	2026	2027
Avivo Village		\$2m	\$4.5m	\$4.5m	\$4.5m
AICDC Homeward Bound		3	\$2m	\$2m	\$2m
24/7 shelters			\$3m	\$3m	\$3m
Housing-focused case management			\$3m	\$3m	\$3m
Shelter diversion			\$1m	\$1m	\$1m

Capital projects	2023	2024	2025	2026	2027
Simpson Housing Services	\$10m				
Agate Housing and Services	\$5m	\$5m			



Celebrating housing

